MOODY'S PUBLIC SECTOR EUROPE

CREDIT OPINION

28 February 2019



RATINGS

Faroe Islands, Government of

Domicile	Denmark
Long Term Rating	Aa3
Туре	LT Issuer Rating - Fgn Curr
Outlook	Stable

Please see the <u>ratings section</u> at the end of this report for more information. The ratings and outlook shown reflect information as of the publication date.

Contacts

Harald Sperlein	+49.69.7073.0906		
VP-Senior Analyst			
harald.sperlein@moodys.com			
Joe Griffin	+44.207.772.1098		
Joe Griffin Associate Analyst	+44.207.772.1098		

Sebastien Hay +34.91.768.8222 Senior Vice President/Manager sebastien.hay@moodys.com

CLIENT SERVICES

Americas	1-212-553-1653
Asia Pacific	852-3551-3077
Japan	81-3-5408-4100
EMEA	44-20-7772-5454

Government of Faroe Islands

Update to credit analysis

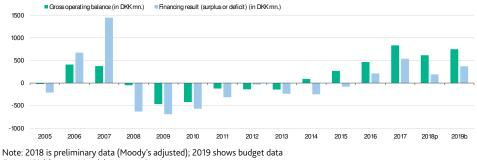
Summary

The credit profile of the <u>Government of Faroe Islands (Aa3, stable)</u> reflects its fiscal autonomy resulting in a high level of revenue and expense flexibility combined with a track record of prudent budgeting. The stable and historical relationship with the <u>Government of Denmark (Aaa, stable)</u>, with joint matters clearly defined under the 1948 Home Rule Act, is also credit positive. While the Faroese economy has a high dependence on the fishing industry, this is somewhat offset by regular fish stock control and a push to diversify the country's trade partners. The rating also takes into account the government's very strong liquidity buffer, which mitigates refinancing risk. Debt metrics are on a moderate level but declining.

Exhibit 1

Financial surplus to be reported

Gross operating balance and financing result (in DKK million)



Source: Gjaldstovan; Moody's Investors Service,

Credit strengths

- » Fiscal autonomy and flexibility allow for reform implementation
- » Stable relationship with the Kingdom of Denmark
- » Financing surpluses and large liquidity buffer

Credit challenges

- » Faroese economy's dependence on fishing and fish farming sector
- » Moderate debt levels and some off-balance liabilities
- » Some refinancing risk due to debt structure

Rating outlook

The outlook is stable. This reflects the successful implementation of a long term deficit reduction plan, improved macroeconomic metrics and a stable relationship with the Kingdom of Denmark.

Factors that could lead to an upgrade

A combination of the following could have positive rating implications: 1) a return to long-term structurally balanced budgets; 2) a steady reduction in debt to pre-recession levels; or 3) a reduced reliance on short-term borrowing.

Factors that could lead to a downgrade

One or a combination of the following could have negative rating implications: 1) a weakening of the Faroe Islands' relationship with Denmark; 2) an adverse shock impacting the Faroese fishing industry; and 3) a materially increased debt level or guarantees above current projections.

Key indicators

Exhibit 2

	2014	2015	2016	2017	2018p
Net direct and indirect debt / operating revenue (%)	104.6%	107.2%	99.8%	97.9%	89.7%
Gross interest expenses / operating revenue (%)	1.8%	1.6%	0.9%	1.1%	0.3%
Gross operating balance / operating revenue (%)	1.4%	4.1%	6.4%	11.4%	8.5%
Cash financing surplus (requirement) / total revenue (%)	-3.8%	-1.2%	2.8%	7.3%	2.6%
Intergovernmental revenues / total revenue (%)	12.7%	14.0%	14.5%	10.0%	9.5%

Note: 2018 is preliminary data.

Source: Issuer, Moody's Investors Service; Moody's adjusted figures

Detailed credit considerations

The credit profile of the Faroe Islands, as expressed in an Aa3 stable rating, combines (1) a baseline credit assessment (BCA) of a2, and (2) a strong likelihood of extraordinary support coming from the Government of Denmark (Aaa, stable) in the event that the entity faced acute liquidity stress.

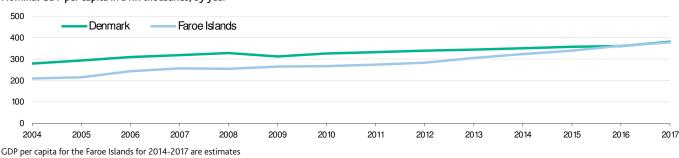
Baseline credit assessment

Fiscal autonomy and flexibility allow for reform implementation

The Faroe Islands consist of 18 islands located in the Atlantic Ocean, between Scotland and Iceland with a population of slightly above 51,000 inhabitants. While part of the Kingdom of Denmark, the Faroe Islands are governed by the Home Rule Act, which gives the Faroese government full powers and flexibility to set its tax rates and fees. This broad control over revenue supports Faroese financial flexibility; approximately 90% of the Faroese government's operating revenues are derived from sources under its control. The Kingdom of Denmark provides an annual block grant of around DKK 0.7 billion which accounts for about 10% of the Faroes' operating revenues. This grant is for "Joint Matters" that have not been transferred to Faroese control. The grant is intended and indeed is spent on social welfare, schools and health sectors, though the Faroese government does maintain freedom over how the grant is used. The Faroese government has in the past implemented substantial cuts in spending when required. Unemployment in the Faroe Islands is currently very low at well below 2%, edging below the Danish national average since the end of 2013. The choice of expansionary spending was effective at stimulating the Faroese economy. More recently, as the Faroese economy has entered a stage of recovery with dynamic real GDP growth¹of favorable 5% in 2017. GDP per capita has improved substantially and has surpassed the Danish GDP per capita in 2017 (see Exhibit 3) and is expected to have done so in 2018.

This publication does not announce a credit rating action. For any credit ratings referenced in this publication, please see the ratings tab on the issuer/entity page on www.moodys.com for the most updated credit rating action information and rating history.

Exhibit 3



Faroese GDP per capita exceeded Danish GDP per capita since 2016 Nominal GDP per capita in DKK thousands, by year

Source: Statistics Denmark. Hagstova Forova (Statistics Faroe Islands)

The government has pledged to deliver certain reforms, including fishing and pension reforms that will enhance and sustain the government's long term public finances.

The fishing reform was recently implemented, with the Act on the Management of Marine Resources, which was approved by parliament on 18th December 2017, aiming to foster sustainable management of fisheries, including legal and administrative frameworks to promote equal rights and wider access to the fish stock while increasing government revenue (see also: Fishing Policy Reform - Issuer In-Depth Report, published October 2018).

In addition, pension reforms aim to control public pension liabilities in the medium and long run. All citizens have to pay a certain percentage of their income into a pension scheme. Contributions will increase every year by 1% until 2026. This means that by 2026, all citizens will pay at least 12% of their income into a pension scheme², helping reduce the public pension liability. The government's pension reform also includes an increase to the retirement age (up to 68 in 2030) as well (currently at 67 years). Beyond 2030, retirement age is planned to further increase with life expectancy, up to the retirement age of 70 years in 2050.

The Faroe Islands are discussing tax reform and are considering municipal reforms. The islands' 29 municipalities vary widely in terms of size, from fewer than 50 inhabitants to approximately 20,000. Municipalities vary also widely in terms of financial strength, with stronger ones including Klaksvikar and Torshavnar. Tax reform and a financial equalisation system similar to that seen in other Nordic countries could be credit positive³.

Stable relationship with the Kingdom of Denmark

Although there were discussions about a referendum, we do not see that the current government will put this forward. We understand that based on what has been discussed so far, there is not a concern about a material change in the relationship with Denmark. The last general elections held in September 2015 resulted in a Social Democrat led coalition, which sees the link with Denmark as favourable and public debate surrounding the topic has slowed down. The next election is in August 2019.

The Faroese relationship with Denmark is stable. In 1948, the Faroe Islands were granted Home Rule, and in 2005 it gained further authority over matters described below. The Faroese control "Special Matters" covering the economy, finances (independence to raise taxes), industry, foreign trade, mineral rights, and the education system⁴. "Joint Matters" are administered by the Danish government according to the laws of the Kingdom of Denmark, although some may be wholly or partly assigned to the Faroe Islands, or undertaken by Danish and Faroese authorities jointly. Currently, matters under the Danish realm comprise the police force, judicial system and banking supervision. The Faroe Islands elect their own parliament (Lagtinget) and the islands are governed by the Faroese government (Landsstyret), which is responsible for their own finances. In addition, the Faroe Islands have two seats in the Danish parliament, which historically have had some influence in Danish politics, particularly in parliaments with thin majorities.

Financing surpluses and large liquidity buffer

Based on preliminary figures, the Faroe Islands have reported a favorable gross operating surplus of DKK613 million in 2018, compared to DKK834 million in 2017. This operating balance amounts to roughly 10% relative to operating revenues, a positive development of results and considerable improvement from a few years earlier. Given strong operating performance, the government could easily cover capital expenses and finally report considerable financial surplusses. In 2018, we expect a financing surplus of DKK192 million, which is DKK500 million lower than the government reported surplus. This is explained by an adjustment made to capital expenses, which included the write-off of a loan granted by the Danish government. The 2017 financing surplus was DKK537 million (see Exhibit 1).

The rapid improvement of financial performance was the result of dynamic tax revenue growth but also some measures on the expenditure side of the budget. Meanwhile, the government seeks to cut capital expenditures, following the end of its 2011-2016 fiscal deficit reduction programme. For 2019, government budget foresees an outcome at slightly above 2018, which we view as realistic (see Exhibit 1).

The Faroe Islands have a large liquidity reserve, amounting to DKK3.7 billion as of end December 2018 (compared to DKK3.4 billion in Dec. 2017), which is well above the internal minimum liquidity threshold of DKK2.8 billion. According to internal best practice, this reserve is only to be used during times of heightened market stress - if the reserve is drawn upon and drops below 15% of GDP, it is expected to be addressed and again reach internal limits during the next borrowing round. The 2018 liquidity reserve represented nearly 20% of Faroese GDP. The reserve amount exceeds necessary borrowing requirements in any single year and this mitigates the refinancing risk associated with their reliance on short term borrowing (see section below). The liquidity pool is sufficient to cover scheduled debt repayments for the next two years. We expect the government to use its excess liquidity (i.e. above 15%-threshold) to pay down a part of the DKK1.1 bn. maturing bond in 2019 an only refinance the remaining amount. The fund is invested in a portfolio of highly rated securities with investments being spread across various assets classes with defined limits in order to maximise the returns. At least 70% of the total liquidity pool is invested in Aaa-rated securities.

Faroese economy's dependence on fishing and fish farming sector

The Faroese economy continues to rely on the fishing industry with fishing accounting for around 20% of national GDP and for around 95% of total export values of goods. This high exposure introduces economic volatility as the economy is susceptible to exogenous factors. The variability in fish prices, factor inputs such as oil prices, and the risks of stock depletion would have a direct impact on the Faroese economy. Over the last years, a combination of high global demand and low oil prices has benefited the Faroese fishing sector, and indirectly government receipts. In recent years, this has particularly been true for the pelagic and fish farming industries which have grown substantially and have contributed to the economic growth of the country. However most recently, pelagic fishing quotas are slightly lower.

On the other hand, the traditional demersal fishing industry (cod, haddock, etc.) has remained stagnant due to low stock levels. Most recent indicators show however that cod and haddock catches are trending upwards, potentially a result of increasing stocks according to experts.

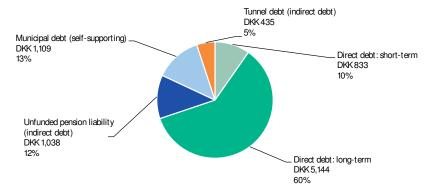
To reduce dependencies, the Faroe Islands have also increased trade with non-EU countries, from around one third ten years ago to more than 50% now. We view the diversification in both fish species and trade partners as a partial mitigant to the concentration risk as it reduces exposure to species-specific shocks and potential trade sanctions.

Moderate debt levels and some off-balance liabilities

The Faroese government's expansionary fiscal policy following the global financial crisis (2008/2009) has resulted in increased debt levels. The government largely issued debt to finance large scale infrastructure projects, spending an average of DKK274 million per year on fixed capital construction between 2012-2017, around 50% higher than the pre-crisis average annual spend of DKK179 million between 2003-2007. As a result of ongoing financing deficits from 2008 to 2015, net direct and indirect debt as a percentage of operating revenue was above 100% of operating revenues from 2011 to 2015, but is now on a declining trend.

Exhibit 4

The Faroese Government's total (direct and indirect) debt portfolio of DKK8.6 billion is made up primarily of direct debt Total direct and indirect debt in DKK million, 2017



Note: Tunnel debt and municipal debt is considered self-supporting. Source: Moody's Investors Service; Issuer

The Faroese government has guaranteed an unfunded pension liability of approximately DKK1 billion under Foroya Livstrygging (LIV) and this is therefore included in our indirect debt calculations. The previously outlined pension reforms are not expected to impact this government exposure, which was fully self-funded up to 2008. Since the onset of the financial crisis and the subsequent low interest rate environment, LIV's self-funding ratio has fallen below 100%. We will continue to monitor the progress of this off balance sheet scheme, as it impacts the government's total debt metrics over the long run.

Municipal debt is considered self-supporting as the government does not provide a guarantee on their debt and they may only incur a total debt burden up to their level of total tax income in any one year.

The Faroese government has provided a minimum revenue guarantee, which exposes the government to construction and operational risk by underwriting the major infrastructure project that involves two sub-sea tunnels, Eysturoy and Sandoy. The tunnels represent the biggest infrastructure deal in the history of the Faroe Islands with an expected cost of approximately DKK2.64 billion. (see: <u>FAQs About</u> <u>the Sub-Sea Tunnel Plans, Minimum Traffic Guarantee, published 6th March 2017</u>). The drilling of the Eysturoy tunnel is expected to be completed in May 2019, which will reduce construction risk.

Despite taking into account the risk of this project during the construction phase, our debt projections now foresee a declining debt level over the next five years. We treat the debt associated with the tunnel as indirect debt given the government-owned tunnel-project company and the minimum revenue guarantee. We note the difference in financial viability between the tunnels, with the future earnings from the Eysturoy tunnel expected to cover the majority of the debt service requirements. The Sandoy tunnel remains financially non-viable on a standalone basis and once operational will only contribute approximately 10% of total combined income over the next 40 years.

Some refinancing risk due to debt structure

The Faroe Islands historically had a relatively high share of short-term borrowing. In 2017, the Faroe Islands refinanced at very low interest rate (on average below 1%) a maturing DKK1 billion loan with long-term new loans⁵, which we consider to be credit positive, as it reduces the exposure to interest risk. The government also has rolling short-term creditor debt that is repaid each year.

The Faroe Islands' average maturity of its outstanding debt is relatively low, at a level we consider exposes the Faroes to have some refinancing risk. However, this has allowed the Faroe Islands to benefit from the low interest rate environment in the recent past. Current interest rates are still very low. Mitigating the refinancing risk is the Faroe Islands' liquidity buffer currently at DKK3.7 billion or close to 20% of GDP, which could cover the scheduled repayments coming due over the next few years. We expect the government to use its excess liquidity (i.e. above 15%-threshold) to pay down a part of the DKK1.1 bn. maturing bond in 2019 and only refinance the remaining amount.

Extraordinary support considerations

We consider Faroe Islands to have a strong likelihood of extraordinary support from the Kingdom of Denmark. This reflects our assessment that the current relationship with the Kingdom of Denmark is unlikely to change in the medium-term and the intensive extraordinary support provided to the islands in response to the financial crisis of the 1990s.

While Denmark has no formal obligation to provide extraordinary support to the Faroe Islands, it has historically supported the Faroese government on a number of occasions. In the 1990s, the Faroese government borrowed - largely from Denmark, given the scale of the crisis - in order to fund the nationalisation of Føroya Banki and Sjovinnubankin and to bridge the deficits of the recovery plan were established, the Faroese began standalone borrowing, ultimately using these and other reforms' funds to repay Denmark. In 2010, Denmark (through Finansiel Stabilitet) also assumed control over EiK, a failing bank with operations in both the Faroes and the Danish mainland. This action is consistent with Denmark being responsible for financial regulation (the banking sector). The relationship with Denmark remains important as a likely source of liquidity support, were independent financing to be tested.

Rating methodology and scorecard factors

The matrix-generated BCA of aa3 reflects (1) an idiosyncratic risk score of 4 (presented below) on a 1 to 9 scale, where 1 represents the strongest relative credit quality and 9 the weakest; and (2) a systemic risk score of Aaa, as reflected in the Denmark's Aaa stable sovereign bond rating.

The assigned baseline credit assessment (BCA) of a2 is below the matrix-generated suggested BCA and the two-notch differential includes an additional factor. This includes the Faroese industry's concentration on the fishing sector and the islands' small population size limiting revenue generation.

For details about our rating approach, please refer to Rating Methodology: Regional and Local Governments, 16 January 2018.

Faroe Islands Baseline Credit Assessment	Value	Sub-Factor Score	Sub-Factor Weighting	Sub-Factor Total	Factor Weight	Total
Factor 1: Economic Fundamentals						
Economic strength	99.5	5	70%	6.2	20%	1.24
Economic volatility		9	30%			
Factor 2: Institutional Framework						
Legislative background		1	50%	1.0	20%	0.20
Financial flexibility		1	50%			
Factor 3: Financial Performance and Debt Profile						
Gross operating balance / operating revenues (%)	8.9	3	12.5%	4.0	30%	1.20
Interest payments / operating revenues (%)	1.1	3	12.5%			
Liquidity		1	25%			
Net direct and indirect debt / operating revenues (%)	97.9	5	25%			
Short-term direct debt / total direct debt (%)	32.3	7	25%			
Factor 4: Governance and Management						
Risk controls and financial management		1		5	30%	1.50
Investment and debt management		5				
Transparency and disclosure		1				
Idiosyncratic Risk Assessment						4.14 (4)
Systemic Risk Assessment						Aaa
Suggested BCA						aa3

Note: based on 2017 data. Source: Moody's Investors Service

Exhibit 5

Ratings

Category	Moody's Rating
FAROE ISLANDS, GOVERNMENT OF	
Outlook	Stable
Issuer Rating	Aa3

Endnotes

1 The Faroe Islands do not have a GDP deflator. Instead, the Consumer Price Index (CPI) in the Faroe Islands is used to calculate real GDP.

2 Those persons who already pay 15% or more of their income into a pension scheme will not be required to pay more than what they already do.

3 See Nordic Local Governments: Credit quality boosted by support expectation and inherent strengths, published May 2016.

4 For more information on the division of tasks, see *Delivery of Faroe Islands' Fiscal Plan Supports Creditworthiness*, published July 2015

5 for information on outstanding government bonds, see http://www.landsbanki.fo/en-gb/liquidity-and-debt/debt/national-treasury-bonds

SUB-SOVEREIGN

Moody's Public Sector Europe is the trading name of Moody's Investors Service EMEA Limited, a company incorporated in England with registered number 8922701 that operates as part of the Moody's Investors Service division of the Moody's group of companies.

© 2019 Moody's Corporation, Moody's Investors Service, Inc., Moody's Analytics, Inc. and/or their licensors and affiliates (collectively, "MOODY'S"). All rights reserved.

CREDIT RATINGS ISSUED BY MOODY'S INVESTORS SERVICE, INC. AND ITS RATINGS AFFILIATES ("MIS") ARE MOODY'S CURRENT OPINIONS OF THE RELATIVE FUTURE CREDIT RISK OF ENTITIES, CREDIT COMMITMENTS, OR DEBT OR DEBT-LIKE SECURITIES, AND MOODY'S PUBLICATIONS MAY INCLUDE MOODY'S CURRENT OPINIONS OF THE RELATIVE FUTURE CREDIT RISK OF ENTITIES, CREDIT COMMITMENTS, OR DEBT OR DEBT-LIKE SECURITIES. MOODY'S DEFINES CREDIT RISK AS THE RISK THAT AN ENTITY MAY NOT MEET ITS CONTRACTUAL FINANCIAL OBLIGATIONS AS THEY COME DUE AND ANY ESTIMATED FINANCIAL LOSS IN THE EVENT OF DEFAULT OR IMPAIRMENT. SEE MOODY'S RATING SYMBOLS AND DEFINITIONS PUBLICATION FOR INFORMATION ON THE TYPES OF CONTRACTUAL FINANCIAL OBLIGATIONS ADDRESSED BY MOODY'S RATINGS. CREDIT RATINGS DO NOT ADDRESS ANY OTHER RISK, INCLUDING BUT NOT LIMITED TO: LIQUIDITY RISK, MARKET VALUE RISK, OR PRICE VOLATILITY. CREDIT RATINGS AND MOODY'S OPINIONS INCLUDED IN MOODY'S PUBLICATIONS ARE NOT STATEMENTS OF CURRENT OR HISTORICAL FACT. MOODY'S PUBLICATIONS MAY ALSO INCLUDE QUANTITATIVE MODEL-BASED ESTIMATES OF CREDIT RISK AND RELATED OPINIONS OR COMMENTARY PUBLISHED BY MOODY'S ANALYTICS, INC. CREDIT RATINGS AND MOODY'S PUBLICATIONS DO NOT CONSTITUTE OR PROVIDE INVESTMENT OR FINANCIAL ADVICE, AND CREDIT RATINGS AND MOODY'S PUBLICATIONS ARE NOT AND DO NOT PROVIDE RECOMMENDATIONS TO PURCHASE, SELL, OR HOLD PARTICULAR SECURITIES. NEITHER CREDIT RATINGS AND MOODY'S PUBLICATIONS ARE NOT AND DO NOT PROVIDE RECOMMENDATIONS TO PURCHASE, SELL, OR HOLD PARTICULAR SECURITIES. NEITHER CREDIT RATINGS NOR MOODY'S PUBLICATIONS WITH THE EXPECTATION AND UNDERSTANDING THAT EACH INVESTOR WILL, WITH DUE CARE, MAKE ITS OWN STUDY AND EVALUATION OF EACH SECURITY THAT IS UNDER CONSIDERATION FOR PURCHASE, HOLDING, OR SALE.

MOODY'S CREDIT RATINGS AND MOODY'S PUBLICATIONS ARE NOT INTENDED FOR USE BY RETAIL INVESTORS AND IT WOULD BE RECKLESS AND INAPPROPRIATE FOR RETAIL INVESTORS TO USE MOODY'S CREDIT RATINGS OR MOODY'S PUBLICATIONS WHEN MAKING AN INVESTMENT DECISION. IF IN DOUBT YOU SHOULD CONTACT YOUR FINANCIAL OR OTHER PROFESSIONAL ADVISER. ALL INFORMATION CONTAINED HEREIN IS PROTECTED BY LAW, INCLUDING BUT NOT LIMITED TO, COPYRIGHT LAW, AND NONE OF SUCH INFORMATION MAY BE COPIED OR OTHERWISE REPRODUCED, REPACKAGED, FURTHER TRANSMITTED, TRANSFERRED, DISSEMINATED, REDISTRIBUTED OR RESOLD, OR STORED FOR SUBSEQUENT USE FOR ANY SUCH PURPOSE, IN WHOLE OR IN PART, IN ANY FORM OR MANNER OR BY ANY MEANS WHATSOEVER, BY ANY PERSON WITHOUT MOODY'S PRIOR WRITTEN CONSENT.

CREDIT RATINGS AND MOODY'S PUBLICATIONS ARE NOT INTENDED FOR USE BY ANY PERSON AS A BENCHMARK AS THAT TERM IS DEFINED FOR REGULATORY PURPOSES AND MUST NOT BE USED IN ANY WAY THAT COULD RESULT IN THEM BEING CONSIDERED A BENCHMARK.

All information contained herein is obtained by MOODY'S from sources believed by it to be accurate and reliable. Because of the possibility of human or mechanical error as well as other factors, however, all information contained herein is provided "AS IS" without warranty of any kind. MOODY'S adopts all necessary measures so that the information it uses in assigning a credit rating is of sufficient quality and from sources MOODY'S considers to be reliable including, when appropriate, independent third-party sources. However, MOODY'S is not an auditor and cannot in every instance independently verify or validate information received in the rating process or in preparing the Moody's publications.

To the extent permitted by law, MOODY'S and its directors, officers, employees, agents, representatives, licensors and suppliers disclaim liability to any person or entity for any indirect, special, consequential, or incidental losses or damages whatsoever arising from or in connection with the information contained herein or the use of or inability to use any such information, even if MOODY'S or any of its directors, officers, employees, agents, representatives, licensors or suppliers is advised in advance of the possibility of such losses or damages, including but not limited to: (a) any loss of present or prospective profits or (b) any loss or damage arising where the relevant financial instrument is not the subject of a particular credit rating assigned by MOODY'S.

To the extent permitted by law, MOODY'S and its directors, officers, employees, agents, representatives, licensors and suppliers disclaim liability for any direct or compensatory losses or damages caused to any person or entity, including but not limited to by any negligence (but excluding fraud, willful misconduct or any other type of liability that, for the avoidance of doubt, by law cannot be excluded) on the part of, or any contingency within or beyond the control of, MOODY'S or any of its directors, officers, employees, agents, representatives, licensors or suppliers, arising from or in connection with the information contained herein or the use of or inability to use any such information.

NO WARRANTY, EXPRESS OR IMPLIED, AS TO THE ACCURACY, TIMELINESS, COMPLETENESS, MERCHANTABILITY OR FITNESS FOR ANY PARTICULAR PURPOSE OF ANY CREDIT RATING OR OTHER OPINION OR INFORMATION IS GIVEN OR MADE BY MOODY'S IN ANY FORM OR MANNER WHATSOEVER.

Moody's Investors Service, Inc., a wholly-owned credit rating agency subsidiary of Moody's Corporation ("MCO"), hereby discloses that most issuers of debt securities (including corporate and municipal bonds, debentures, notes and commercial paper) and preferred stock rated by Moody's Investors Service, Inc. have, prior to assignment of any rating, agreed to pay to Moody's Investors Service, Inc. for ratings opinions and services rendered by it fees ranging from \$1,000 to approximately \$2,700,000. MCO and MIS also maintain policies and procedures to address the independence of MIS's ratings and rating processes. Information regarding certain affiliations that may exist between directors of MCO and rated entities, and between entities who hold ratings from MIS and have also publicly reported to the SEC an ownership interest in MCO of more than 5%, is posted annually at <u>www.moodys.com</u> under the heading "Investor Relations — Corporate Governance — Director and Shareholder Affiliation Policy."

Additional terms for Australia only: Any publication into Australia of this document is pursuant to the Australian Financial Services License of MOODY'S affiliate, Moody's Investors Service Pty Limited ABN 61 003 399 657AFSL 336969 and/or Moody's Analytics Australia Pty Ltd ABN 94 105 136 972 AFSL 383569 (as applicable). This document is intended to be provided only to "wholesale clients" within the meaning of section 761G of the Corporations Act 2001. By continuing to access this document from within Australia, you represent to MOODY'S that you are, or are accessing the document as a representative of, a "wholesale client" and that neither you nor the entity you represent will directly or indirectly disseminate this document or its contents to "retail clients" within the meaning of section 761G of the Corporations Act 2001. MOODY'S credit rating is an opinion as to the creditworthiness of a debt obligation of the issuer, not on the equity securities of the issuer or any form of security that is available to retail investors.

Additional terms for Japan only: Moody's Japan K.K. ("MJKK") is a wholly-owned credit rating agency subsidiary of Moody's Group Japan G.K., which is wholly-owned by Moody's Overseas Holdings Inc., a wholly-owned subsidiary of MCO. Moody's SF Japan K.K. ("MSFJ") is a wholly-owned credit rating agency subsidiary of MJKK. MSFJ is not a Nationally Recognized Statistical Rating Organization ("NRSRO"). Therefore, credit ratings assigned by MSFJ are Non-NRSRO Credit Ratings. Non-NRSRO Credit Ratings are assigned by an entity that is not a NRSRO and, consequently, the rated obligation will not qualify for certain types of treatment under U.S. laws. MJKK and MSFJ are credit rating agencies registered with the Japan Financial Services Agency and their registration numbers are FSA Commissioner (Ratings) No. 2 and 3 respectively.

MJKK or MSFJ (as applicable) hereby disclose that most issuers of debt securities (including corporate and municipal bonds, debentures, notes and commercial paper) and preferred stock rated by MJKK or MSFJ (as applicable) have, prior to assignment of any rating, agreed to pay to MJKK or MSFJ (as applicable) for ratings opinions and services rendered by it fees ranging from JPY125,000 to approximately JPY250,000,000.

MJKK and MSFJ also maintain policies and procedures to address Japanese regulatory requirements.

REPORT NUMBER 1131745

CLIENT SERVICES

Americas	1-212-553-1653
Asia Pacific	852-3551-3077
Japan	81-3-5408-4100
EMEA	44-20-7772-5454

MOODY'S PUBLIC SECTOR EUROPE